



FFP Series

Connect under pressure flat face male couplers made to the ISO 16028 Standard dimensions

Introduction

AKJia's FFP Series male couplers are designed to connect under pressure by hand with up to 350 bar locked in the male half, making it an ideal choice for applications where the ability to connect under pressure is essential. The FFP Series also benefits from all the key features of the FF Series flat face couplers.

Construction

- Carbon steel with trivalent plating
- Option: Carbon steel with zinc nickel plating (500 hours with no red rust in salt spray tests)
- · Fitted with Nitrile seals (NBR)

Features

- Designed to connect with the FF Series female half
- Flat faces are easily wiped clean
- Allows for minimal inclusion of air and contaminents during connection
- Flat face design prevents fluid loss during disconnection
- Bidirectional flow
- Connect under pressure with up to 350 bar locked in the male half
- Female half must have zero pressure when connecting male half under pressure

Application

- Hot environments where thermal expansion of trapped oil may take place
- Hammer circuits
- High pressure pulse applications
- Leak free environments
- Construction plant, mobile equipment, general industrial, nuclear, mining and agricultural industries



Specifications

Seal Material	Min.	Гетр	Max. Temp		
Nitrile seals*	-40°C	-40°F	106°C	223°F	









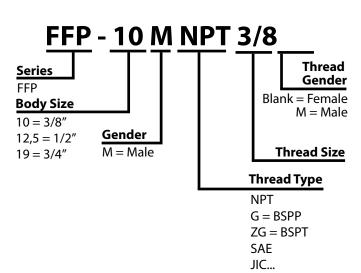








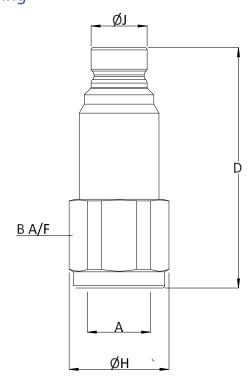
Product Number Naming Rules



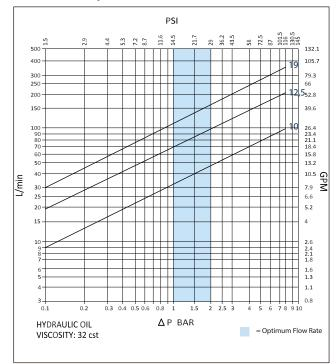




Drawing



Pressure Drop Characteristics



Size	Thread Size (A)	В	D	ØН	ØJ	Maximum Working Pressure	Burst Pressure (coupled)	Burst Pressure (Male)	
		Dimensions in mm			bar				
		Dimensions in inches				psi			
FFP-10 3/8"	2 /0"	30	87	32	16.2	350	1500	1500	
	1.2	3.4	1.3	0.6	5075	21750	21750		
FFP-12,5 1/2"	41	104	44	19.7	350	1200	1500		
	1/2	1.6	4.1	1.7	0.8	5075	17400	21750	
FFP-19	1"	46	114.5	50	24.5	350	1450	1600	
		1.8	4.5	2	1	5075	21025	23200	